

OVERVIEW

In Monsters of Loch Lomond, you are the leader of a Scottish clan that is competing with other clans for control over the Loch Lomond area. Each night, big lake monsters and other legendary creatures like the famous Kelpies come out of the foggy waters of the Loch and attack the local settlements. Your clan must defend itself and chase these monsters into the open highlands or rivalling clans. The goal of the game is to find where the monsters are hiding, chase them away, and make your clan the strongest one in the area.

Objective

In every round, your goal is to chase away all the Monster cards from your clan. The Monster cards are worth points that negatively impact your score.

The player with the lowest amount of points after four rounds wins the game!

By the use of magical powers, you will try to find the monsters hiding in your clan and chase them into the Open Highlands or to one of the rivalling clans. Besides the big lake monsters, there are also many Scottish legendary creatures present in the Loch Lomond area. These legendary creatures are

a huge threat for the safety of vour clan. However, their magical powers can be used to your benefit and will turn out to be critical for finding and removing the monster hiding in






HOW TO PLAY

Beginning with the starting player, players take turns in clockwise order. Remove all Tokens from the pile and shuffle the cards well between rounds. The oldest and wisest player starts in the first round. In the next round, the starting player will be the one who called "SAORSA!" in the previous round.

During your turn

You can choose to:

I. Draw a card from the Open Highland Pile. You may swap this card with one of the cards in your clan, by placing it face down, and discard the card from your clan.



2. Draw a card from the Closed Highland Pile. Look at it. Without showing it to your opponents, swap the card face down with one of the cards in your clan. The replaced card will be discarded to the Open Highland Pile.



3. Draw a card from the Closed Highland Pile. Look at it. You may play the card by placing it directly on the Open Highland Pile. If the card contains an action, you now play it. See the description on the cards.



You can play one of your Tokens at any point during your turn, even before you draw a card. (More about the Tokens in the Token section.)

COMPONENTS



Whenever you or any other player discards or plays a card on top of the Open Highland pile the player who knows the location of a copy of this card can call out "Shoo!!".

The location of the copy can be either in your own or your rival's clan. The first player to call out "Shoo!!" may place that copy on the Open Highland Pile. You then chase this card's character into the open Highlands.

If you've placed the card from your own clan, you have one less card to worry about. If you've placed the card from a rival's clan, you give this player a card of your choice from your clan.

Beware! Did you try to "Shoo!!" the wrong card? Bummer! As a penalty, you draw an extra card from the Closed Highland Pile and place it blindly face down in your clan, besides the existing cards. You can have more than 4 cards in your clan. The original card will remain in your or your opponent's clan.

A "Shoo!!" does not affect the initially played card. If the initial card was played from the Closed Highland Pile, you still resolve the card's action.

The goal is having the lowest amount of points and getting rid of all the monsters from your clan. The Monster cards are all cards with a value of 4 and higher. The "Monster Egg" is not a Monster (yet).

monsters, and you think you have the lowest amount of points, you call out "SAORSA!!". You call out "SAORSA!!" before at start of your turn. After you have done so, your turn is over.



SET-UP & START OF THE GAME

- I. Place the Token cards open on the side of the table.
- 2. Shuffle the rest of the cards well and place four cards face down in front of each player. These form the players' clans, and should be placed as 2 top cards and 2 bottom cards.

Important: these cards can not change order, unless one of the actions requires

3. All the other cards are placed in the middle of the table faced down and form the Closed Highland Pile.

Start of the game

- I. Every player may peek once at their own two bottom cards. Make sure to hide them from the other players and remember them well.
- 2. When everyone has seen their two bottom cards, the top card from the Closed Highland Pile can be turned open and placed next to it. This is the beginning of the Open Highland Pile.

Example of a set-up for 4 players: Open and Closed Highland Piles in the middle, the two bottom cards in your clan can be seen before the round starts. Tokens are piled separately in stock. Tokens earned during the game are kept open in front of you.



Opponent's clan

Last round

After "SAORSA!!" is called, every other player takes one last turn. The cards of the player who called "SAORSA!!" are frozen during this last round. The other players' cards remain in play. 'Baby Monster Token' or the action of 'Red Cap' are not allowed during the last round.

Counting the score

After the round is finished, every player counts the total number of points in their clan. Fewer points is better. The score is kept on the score book. You now also divide the earned Tokens. The goal is to have the least amount of points as possible.

Victory Token

Did you call "SAORSA!!" with no Monster in your clan, and did you also have the lowest score? You win a Victory Token! This Token is worth -3 points at the end of the game. Do you share the lowest score with another player? You called out "SAORSA!!" first, therefore you still win the Victory Token. If you have no Monsters in your clan, but you don't have the lowest points, no Victory Token is won this round. The round's Victory Token will be discarded



Incorrect SAORSA!!

Did you call "SAORSA!!" but you still have a Monster in your clan? This counts as an incorrect "SAORSA!!". You will get 8 penalty points.

End of the game

The game ends after four rounds, when each Victory Token is either won or discarded.

TOKENS

If you have a 'Brahan Seer' in your clan at the end of a round, you will receive one Seer Stone Token for every Brahan Seer. This Token can be saved and played during any of your turns later in the game. The Seer Stone Token provides you the opportunity to see a card of your choice. It is discarded after being used.



If you have the 'Monster Egg' still in your clan at the end of a round, you saved and played during any of your turns later in the game. Play the Baby

Example of how to use





Seer Stone Token 8x



Baby Monster Token 8X

receive one Baby Monster Token for every Monster Egg. This Token can be Monster Token by placing the card open in one of your rivals' clans. This counts as an additional Monster card in your rival's clan. It can be removed by swapping it for a drawn card or "Shoo!!" it on top of a discarded Baby Monster or Baby Monster Token. Make sure to remove all the Baby Monster Token cards from the deck after each round before shuffling the cards for the new round.

the Baby Monster Token.





CARD OVERVIEW

Mercenary 2X

In order to protect your clan against the various attacks from the Monsters of Loch Lomond, you will have to hire the battle-hardened mercenaries from the oldest and most fearless clan in the region, MacLean. These men will bring their axes, swords, bows and arrows with which they'll fight until the end

Keeping these men in your clan at all costs will bring you faster to victory. At the end of the round, every Mercenary of MacLean is worth -2 points while counting the score.

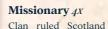




Peasant

Peasant 2X

Help! Our clan is under attack by some fearful Monsters from Loch Lomond, Massive reptilelike creatures are crawling out of the waters to lay eggs within our settlements. A couple of brave clan members have taken up their pitchforks to help you chase the monsters away.



of the 17th century had little patience for the catholic missionaries coming from the south.



These men were eager to drive out century old clan based traditions and therefore caused a lot of trouble and irritation among the inhabitants living their lives at the banks of Loch Lomond. For this reason, every Missionary in your clan is worth I point while counting the score.

This being said, the Missionary can be of great value when they bring sense into the Priest of Forvie. When both cards are in your clan at the end of the round, the Priest of Forvie will be converted and is worth -3 points instead of 8. One Missionary can only convert one Priest of Forvie. Take a calculated risk to benefit from this powerful combo!

Brahan Seer 4X

Brahan is seen as a very peculiar person in your clan. Clan members don't trust him due to his claims for magic. This is why he's worth 2 points. Whenever he's kept in your clan at the end of the ound, he'll give you a Seer Stone Token.



Monster Egg 4X

When night falls, massive reptile-like creatures are crawling out of the waters to lay eggs within our settlements. They're harmless... until they hatch!

Keeping Monster Eggs within your clan is risky business. They are worth 3 points while counting the score. They will, however, offer you a Baby Monster Token when kept in your clan to benefit you in coming rounds





Baby Monster

Baby Monster 4X

You think these Baby Monsters are cute? Think again! You don't want these little monsters in vour clan.

Beware! The Baby Monster card and Baby Monster Token are being treated as the same card in this game, and can therefore always be discarded with the "Shoo!!" action on top of one another. Make sure to separate all Tokens from the pile before shuffling for a new round.

Loch Monster 4X

By night, Loch Monsters crawl out of the foggy waters of Loch Lomond and threaten the settlements and its inhabitants.

Action: Change the position of two cards in an opponent's clan.



Red Cap 4X

This murderous goblin is dwelling in old ruined castles, known

for painting his cap red with the blood of his victims. This cunning, merciless character will make you struggle for your survival.

Action: When you take this card from the Closed Highland Pile, to play it, first place it on top of the Open Highland Pile, allowing players to "Shoo!!".

Then place it face open in an opponent's clan. The Red Cap that ends up on the Open Highland Pile after "Shoo!!" cannot be used for another "Shoo!!".

After SAORSA has been called, Red Caps can no longer be placed at an opponent's clan, they stay on the Open Highland Pile instead.



Ghostly Piper 4X

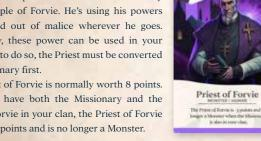
Ghostly Pipers wander the misty banks of the lake. With spectral bagpipes in hand, their naunting melodies echo through the night. Beware their mournful tunes, because they signal danger or foretell doom

Action: Search the Open Highland Pile for a card of your choice, show the chosen card to your opponents, and swap it with one card in your clan, which you place on top of the Open Highland Pile.

Priest of Forvie 2X

This powerful priest has been chased away by the people of Forvie. He's using his powers for evil and out of malice wherever he goes. Fortunately, these power can be used in your favour, but to do so, the Priest must be converted by a Missionary first.

The Priest of Forvie is normally worth 8 points. When you have both the Missionary and the Priest of Forvie in your clan, the Priest of Forvie is worth -3 points and is no longer a Monster.



Women with supposed magic abilities are being looked at with suspicion by your clan members. This woman is a real witch, with real powers, and can do great harm to your clan. But if you treat her well, she will help you out!

At first the Witch is hidden, just like any other card, but as soon as you find her in your clan, you are allowed to turn her face up and make use of her powers.

When you find the Witch within your clan, you turn the card face open. As long as you have this card open in your clan, you are allowed to peek at one card of your choice, including the top card of the Closed Highland Pile, at any time during your turn. At this point, everybody can see you have the Witch. Make sure to chase her away before the round ends to avoid the 9 points!

Her action differs from other cards' actions, as it is not automatically resolved when the card is played on the Open Highland Pile. Her powers only become active whenever she is face open in a player's clan. She can even be taken from the Open Highland Pile and be placed open in your clan to make use of her powers.

Broonie 4X

This mischievous house elf cannot be trusted. He will come in handy to gain information about monsters in your clan.

Action: Peek at one card in your clan.

Baobhan Sith 4X

beautiful vampire-like woman who dances with the men and

draws their blood when they are not suspecting it. When set free, she'll help you to get more knowledge on the other clans.

Action: Peek at one card in an opponent's clan.



Kelpie 4X



These legendary water Kelpies are likely to be the most famous legendary Scottish creatures after the

Lake Monsters. They take on the shape of a ghost horse and live in the lakes. With sheer power, they can tame the waters and all that's in it. They can remove the mighty lake monsters from your clan with ease. Use these powerful creatures to your benefit, but beware to not let them into your clan.

Action: Swap a card from your clan with a card from an opponent, without looking. You may

swap a Witch, Baby Token Monster or Red Cap that's face up in a clan.

Selkie 4X

Don't fall for the powers of seduction of the magical Selkie. She will put you under her spell and take you with her into the deep lake.

Action: Swap a card from your clan with an opponent, and look at both cards. Once you've looked at one of your cards, you have to swap it.

Beware! When the Selkie is discarded and the action is played, and you find another Selkie in one of the clans, you are allowed to discard the found Selkie after the swap has been made.



CREDITS

Game design

Peter Jan van der Veek & Robin Stokkel

Packaging, rulebook and scorecards design Studio Monyet

Copyright

© 2023 Monsters of Loch Lomond

Printed at

Fabryka Kart

More info www.monstersoflochlomond.com

Support

info@monstersoflochlomond.com



For rules in other languages, visit monstersoflochlomond.com/rules